#### **DATA SHEET**

# DC Surge Protection Solutions for Base Station - Outdoor Rated **DC12-48-60-0-25E**

Overvoltage Protection and Power Management Junction Box

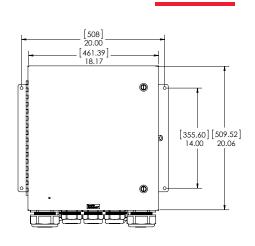
## Base Protection - Outdoor

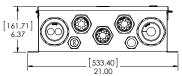
The DC12-48-60-0-25E is designed to be the most robust lightning and power surge protector available for distributed node B or e-node B applications. The flexible design provides electrical protection/cable management at the rooftop or base of sites. The solution employs the patented Strikesorb® 30-V1-HV surge protective device (SPD), capable of providing 60kA (8/20 µs) of surge capacity for up to 12 -48V DC circuits.

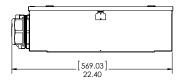




DC12-48-60-0-25E ships with Conduit Fittings installed







#### **Features**

- Provides protection for 12 individual -48V DC circuits at the base of sites
- Surge protection of 60kA 8/20 μs
- Maximum impulse current 5kA 10/350 μs
- Simplifies inter-connectivity and cable management for DC conductors
- UL 1449 5th Edition Type 2 protective device
- IEC 61643-11 Class I protection for DC applications
- Form C relay contacts included, allowing remote monitoring of suppressor status
- Supports 12 AWG, 10AWG or 8AWG DC Jumpers
- Patent pending

#### **Benefits**

- Strikesorb modules are fully recognized to UL 1449 5th Edition, and IEC 61643-11 Safety Standards, meeting all intermediate and high current fault requirements to facilitate use in original equipment manufacturers (OEM) applications
- · Strikesorb offers unique maintenance-free protection against direct lightning currents
- NEMA 4 enclosure allows for indoor or outdoor installation



Strikesorb is a registered trademark of Raycap © 2021 Raycap All rights reserved. G02-00-267 211116



www.raycap.com

## **SPECIFICATIONS**

# DC Surge Protection Solutions for Base Station - Outdoor Rated DC12-48-60-0-25E

Overvoltage Protection and Power Management Junction Box

# powered by Strikesorb<sup>®</sup>

ectrical		
Model Number		DC12-48-60-0-25E
CEQ / ANT Number		CEQ. 12659
Number of Circuits Protected		12
Surge Protective Device (SPD) Type per UL 1449 5th Edition		Type 2
Surge Protection Class as per IEC 61643-11		Class I
Nominal Operating DC Voltage [Un]		48 V
Nominal Discharge Current [In] per UL 1449 3rd Edition		20 kA 8/20 μs
Maximum Surge Current [I <sub>max</sub> ] per IEC 61643-11		60 kA 8/20 μs
Maximum Impulse (Lightning) Current [I <sub>imp</sub> ] per IEC 61643-11		5 kA 10/350 μs
Maximum Continuous Operating DC Voltage [U <sub>c</sub> ] (MCOV)		75 VDC
Voltage Protection Level [U <sub>p</sub> ] per IEC 61643-11		300 V
Voltage Protection Rating (VPR)		700 V
Suppression Technology		MOV
Strikesorb Module Type 2CA (UL 1449 5th edition)		30-V1-HV
Protection Modes:	Normal Mode	-48V to Return
	Common Mode	Return to Ground
echanical		
Connection Terminal (Alarm) Method		Form C Hardwired, #22 to #12 AWG [0.34 to 4 mm <sup>2</sup> ]
Connection Terminal (Suppression) Method		Compression lug 2 hole, #10, 5/8 pitch, 12-4 AWG [3.31-21 mm²]
Connection Terminal (Terminal Block) Method	Copper	#14 to #2 AWG [2.5 to 35 mm <sup>2</sup> ]
	Aluminum	#12 to #2 AWG [4 to 35 mm <sup>2</sup> ]
Environmental Ingress Protection (IP) Rating		IP 68
Operating Temperature (°C)		-40° C to +100° C
Storage Temperature (°C)		-70° C to +80° C
Cold Temperature Cycling IEC 61300-2-22		-30° C to +60° C 200 hrs @5 PSI
Resistance to Aggressive Materials CEI IEC 61073-	2	Including Acids and Bases
UV Protection ISO 4892-2 Method A		Xenon-Arc 2160 hrs
Enclosure Type		Outdoor - NEMA 4 Rated
Enclosure Dimensions (LxWxH)		18.17"×20.06"×6.37" [461.39×509.52×161.71 mm]
Weight		56.3 lbs [25.54 kg]
Combined Wind Loading	Sustained	135.3 lbs [602 N]
	Gust	228.6 lbs [1016 N]
tional Product Configurations		
Conduit Fittings		3- 2" Conduit Fittings, 2- 2½" Conduit Fittings, 1- 1" Conduit Fitting
Cable Glands (kit included)		3- NPT 1" Cable Glands, 2- M75 Cable Glands, 3- M63 Cable Glands
andards Compliance & Certifications		
Strikesorb modules are compliant to the following S	urge Protection I	Device Standards:
Standards: UL 1449 5th Edition: 2021, IEC 61643 IEEE C62.45: 2002, NEMA-LS-1	3-11: 2011, EN 6	1643-11: 2012, IEEE C62.11: 2005, IEEE C62.41: 2002,
Certifications: UL, VDE, CE		

AWG=American Wire Gauge









