PRODUCT WARRANTY

GENERAL WARRANTY. PCTEL. Inc. ("PCTEL") warrants that the PCTEL antenna products furnished herewith shall be free from defects in material and workmanship for a period of two (2) years from the date of shipment by PCTEL under normal use and operation; provided, however, that (a) MPRC and MPRD parabolic reflector antennas, Bluewave series antennas, and PCTEL bulk cable products are similarly warranted for five (5) years from the date of shipment by PCTEL: (b) PCTEL enclosure and coaxial cable assembly products are similarly warranted for one (1) year from the date of shipment by PCTEL; and (c) PCTEL data line surge and PCT series coaxial surge products are similarly warranted for ten (10) years from the date of shipment by PCTEL. PCTEL's sole and exclusive obligation under the foregoing warranty shall be, at its option, to repair or replace any defective product that fails during the warranty period. The expense of removal and reinstallation of any item is not included in this warranty. THE FOREGOING WARRANTY IS EXCLUSIVE AND IN LIEU OF ALL OTHER WARRANTIES, EXPRESS OR IMPLIED, INCLUDING THE IMPLIED WARRANTIES OF MERCHANTABILITY AND FITNESS FOR A PARTICULAR PURPOSE AND ANY WARRAN-TIES ARISING FROM A COURSE OF DEALING, USAGE OR TRADE PRACTICE WITH RESPECT TO THE PRODUCTS. Repair or replacement in the manner provided herein shall be the sole and exclusive remedy of the buyer for breach of warranty and shall constitute fulfillment of all liabilities of PCTEL with respect to the quality and performance of the product.

EXCEPTIONS. PCTEL DOES NOT WARRANT THAT THE OPERATION OF THE PROD-UCTS IS ERROR-FREE OR THAT OPERATION WILL BE UNINTERRUPTED. IN NO EVENT SHALL PCTEL BE LIABLE FOR: (i) ANY SPECIAL, INCIDENTAL OR CONSEQUENTIAL DAMAGES TO THE BUYER OR ANY THIRD PARTY ARISING OUT OF THESE TERMS AND CONDITIONS OR ANY DEFECTIVE PRODUCT WHETHER THE DEFECT IS WAR-RANTED AGAINST OR NOT, WHETHER THE CLAIM IS BASED UPON CONTRACT, TORT, STRICT LIABILITY OR OTHERWISE. (ii) ANY AMOUNT EXCEEDING THE PURCHASE PRICE OF THE PRODUCT, (iii) SYSTEM PERFORMANCE, INCLUDING COVERAGE, (iv) THE BUYER'S SELECTION OF PRODUCTS FOR THE BUYER'S APPLICATION, AND/OR (iv) FAILURE OF PRODUCTS TO MEET GOVERNMENT OR REGULATORY REQUIRE-MENTS. The foregoing general warranty shall apply only if: (a) the product has been properly installed and used at all times in accordance, in all material respects, with the applicable product documentation; (b) no modification, alteration or addition has been made to the product by persons other than PCTEL or PCTEL's authorized representatives or otherwise approved by PCTEL in writing; and (c) the product has not been subjected to abuse, misuse, neglect or unusual physical, electrical or electromagnetic stress, or some other type of accident.

WARRANTY PROCEDURES: In the event of a warranty claim, the buyer must contact PCTEL to arrange for product return. No product will be accepted for replacement or repair without first obtaining a Return Material Authorization (RMA) number from PCTEL Customer Service by telephone to 630.372.6800 or by email to antenna.techsupport@pctel.com. PCTEL reserves the right to inspect all defective products. Products returned without an RMA number will not be processed and will be returned to the buyer freight collect. The warranty period of any repaired or replaced product shall not extend beyond its original term.

Equipment to be repaired or replaced under warranty is to be returned, freight prepaid, to the following address with the assigned RMA number displayed on the box:

PCTEL. Inc.

Attention: RMA Coordinator 471 Brighton Drive Bloomingdale, Illinois 60108 U.S.A.



471 Brighton Drive Bloomingdale, IL 60108



No Ground Plane Low Profile WiFi Antenna

© 2013 PCTEL, Inc. All Rights Reserved

WLP2458NGP. REV A

INSTALLATION INSTRUCTIONS

Read these instructions thoroughly before installation or assembly. Follow the sequence for proper assembly and operation.

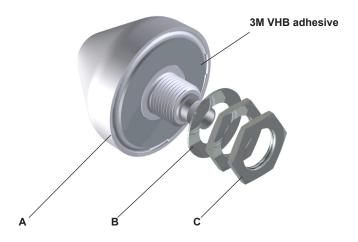
NOTE: The installation, maintenance, or removal of antenna systems requires qualified, experienced personnel.

Antenna Description:

WLP2458NGP is designed for 3/4-inch thru-hole or bracket mount installations, detailed below.

Contents:

- A 1 each antenna with 1 piece 3M VHB adhesive
- B 1 each steel washer
- C 2 each nuts, brass nickel plated

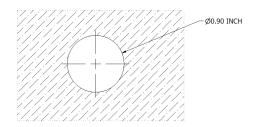


STEP 1:

Determine antenna/mount installation location. Ensure that the mounting surface is as flat as possible. Space of at least 1.2-inch deep by 1.6-inch diameter is required **BELOW** the mounting surface to allow for sufficient clearance for the mounting stud, hardware, and cables.

STEP 2:

Cut/drill a 0.90-inch hole through mounting surface, sized and positioned as shown below.



STEP 3:

Clean mounting surface and bottom of antenna.

STEP 4:


Remove the released paper of the adhesive on antenna bottom.

STEP 5:

Position antenna onto mounting surface. Mounting stud shall be located in the hole.

STEP 6:

On bottom side of mounting surface, slide slotted nut around cables and assemble to mounting stud. **Tighten until the adhesive of antenna is compressed.**



STEP 7:

Connect with the cable assembly (TNC Male of the cable to the TNC Female of the antenna).

